SS-COM301 Datasheet

SUBSEA COMBINATION PRESSURE REGULATOR



● Gas ● Liquid	Diaphragm	● Piston	g Non- Venting	Max Inlet: 300 bar (4,350 psi)	Max Outlet: 50 bar (725 psi)	Cv 0.5
	· · · · · · · · · · · · · · · · · · ·					

INTRODUCING THE SS-COM301...

The SS-COM301 is a subsea combination pistonsensed regulator, incorporating our MF101 and BP301 regulators in one body.

It features a balanced main valve design as standard, but is also available in an unbalanced option. Its MP35N main valve spring has been carefully selected for its high strength and corrosion-resistant properties to suit sea water conditions.

SPECIFICATION

Max. Rated Inlet Pressure	300 bar (4,350 psi)
Outlet Ranges	Up to 50 bar (725 psi)
Design Proof Pressure	150% max. working pressure
Seat Leakage	In accordance with ANSI/FCI 70-3
Weight	kg (lbs)

FEATURES AND BENEFITS

1 SUBSEA OPERATION

> Regulator designed specifically for subsea applications and operation.

2 PISTON SENSING ELEMENT

Perfect for use in challenging conditions.

STANDARD MATERIALS OF CONSTRUCTION

PART	MATERIALS
Body and Bonnet	ASTM A479 Duplex Stainless Steel (UNS S31803)
Main Valve Pin	ASTM A479 Duplex Stainless Steel (UNS S31803)
Seat	PCTFE (Kel-F)
Valve Spring	MP35N (UNS R30035)
Piston	ASTM A479 Duplex Stainless Steel (UNS S31803)
O-Rings	NBR N70 (Nitrile Buna N)
Loading Spring	Elgiloy [®] (UNS R30003)

Note: Pressure regulator rating may be limited by connection type, Cv and/or seat material. Contact the office for specific pressure or temperature requirements.



4 BALANCED DESIGN

Improved control across the pressure range.

Product availability and specifications contained herein are subject to change without notice. Consult local distributor or factory for potential revisions and/or service related issues Pressure Tech Ltd support with product selection recommendations only - it is the users responsibility to ensure the product is suitable for their specific application requirements.



PRESSURE TECH LTD Unit 24. Graphite Way. Hadfield, Glo

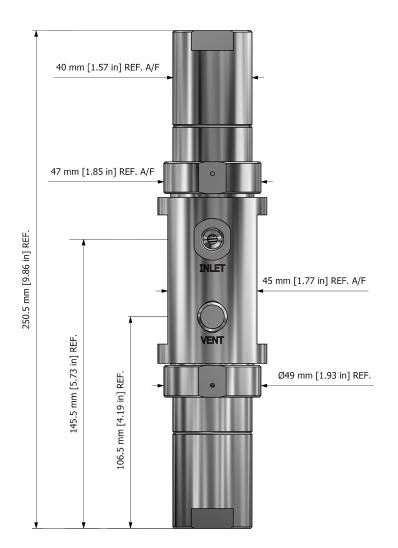
Unit 24, Graphite Way, Hadfield, Glossop, Derbyshire, UK, SK13 1QH +44 (0)1457 899 307 | <u>sales@pressure-tech.com</u> | <u>www.pressure-tech.com</u> **DESIGNED, MANUFACTURED AND BUILT IN THE UK** © 2024 Pressure Tech Ltd. All Rights Reserved.





DRAWINGS AND INSTALLATION DIMENSIONS

Dimensions shown for 1/4" BSPP option and standard configurations only - please contact the office for other options.



Note:

All gauge ports are 1/4" NPT as standard.

Product availability and specifications contained herein are subject to change without notice. Consult local distributor or factory for potential revisions and/or service related issues. Pressure Tech Ltd support with product selection recommendations only - it is the users responsibility to ensure the product is suitable for their specific application requirements.



 PRESSURE TECH LTD

 Unit 24, Graphite Way, Hadfield, Glossop, Derbyshire, UK, SK13 1QH

 +44 (0)1457 899 307
 sales@pressure-tech.com

 DESIGNED, MANUFACTURED AND BUILT IN THE UK

 © 2024 Pressure Tech Ltd. All Rights Reserved.



SS-COM301 Datasheet

SUBSEA COMBINATION PRESSURE REGULATOR

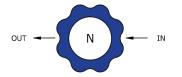


● Gas ● Liquid ● Diaphragm	Piston Sel Ver	f- Non- ting Venting	Max Inlet: 300 bar (4,350 psi)	Max Outlet: 50 bar (725 psi)	Cv 0.5

FLOW CURVE

Please contact the office for further information.

PORTING CONFIGURATIONS



Note:

Additional porting configurations may be available - please contact the office for further information.

Product availability and specifications contained herein are subject to change without notice. Consult local distributor or factory for potential revisions and/or service related issues Pressure Tech Ltd support with product selection recommendations only - it is the users responsibility to ensure the product is suitable for their specific application requirements.



 PRESSURE TECH LTD

 Unit 24, Graphite Way, Hadfield, Glossop, Derbyshire, UK, SK13 1QH

 +44 (0)1457 899 307
 sales@pressure-tech.com

 DESIGNED, MANUFACTURED AND BUILT IN THE UK

 © 2024 Pressure Tech Ltd. All Rights Reserved.



SS-COM301 Datasheet

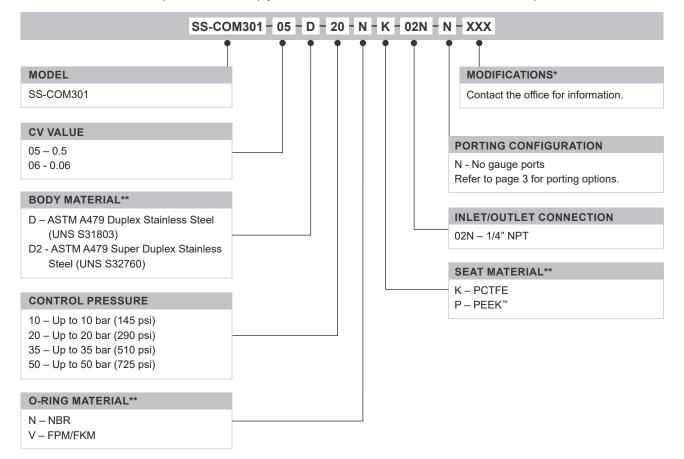




● Gas ● Liquid ● Diaphragm ●	Piston • Self- Venting	Non- Venting	Max Inlet: 300 bar (4,350 psi)	Max Outlet: 50 bar (725 psi)	Cv 0.5

ORDERING INFORMATION

To build a Pressure Tech part number, simply combine the characters identified below in sequence:



	PART NUMBER	DESCRIPTION
Service Kit	SRK-SS-COM301	Various options available.

TRADEMARKS: Inconel® is a registered trademark of Inco Alloys International

* Where applicable
** Other materials may be available

Product availability and specifications contained herein are subject to change without notice. Consult local distributor or factory for potential revisions and/or service related issues Pressure Tech Ltd support with product selection recommendations only - it is the users responsibility to ensure the product is suitable for their specific application requirements.

PRESSURE TECH LTD

Unit 24, Graphite Way, Hadfield, Glossop, Derbyshire, UK, SK13 1QH +44 (0)1457 899 307 | <u>sales@pressure-tech.com</u> | <u>www.pressure-tech.com</u> **DESIGNED, MANUFACTURED AND BUILT IN THE UK** © 2024 Pressure Tech Ltd. All Rights Reserved.

